

Green Lane

Wardle, Nr. Nantwich

Cheshire

WILLINGTON SQUARE 90X90CM TABLE ASSEMBLY INSTRUCTION Help Line (Nor

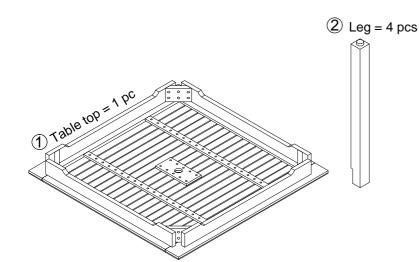
WILSQ90

CW5 6BN Help Line (Normal Office Hours) 01829 261 121


This pack contains one table

ROWLINSON®
GARDEN PRODUCTS

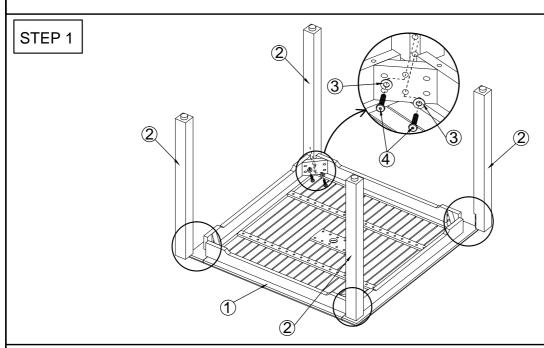
Sales@rowgar.co.uk

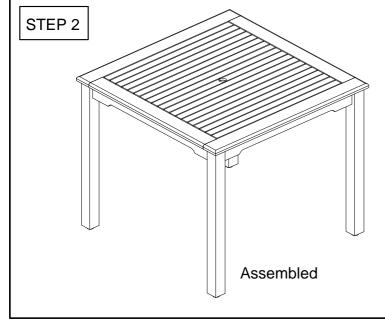












We constantly improve the quality of our products, occasionally the components may differ from the components shown and are only correct at time of printing. We reserve the right to change the specification of our products without prior notice.

2019 © Rowlinson Garden Products Ltd

Page 1 of 1